KCC Fall 2012 At A Glance

A. Total Enrollment

Degree	14,738
Non-Degree, Non-College Now	898
College Now	3300
Total Credit Enrollment	18,936

B. Race and Ethnicity

,	Asian	14.4%
Black, Non-His	panic	32.8%
His	panic	16.8%
White, Non-His	panic	35.8%
(Other	0.2%

C. Gender

Female	55.4%
Male	44.6%

D. Age

Under 20	22.9%
20 - 22	37.0%
23 - 29	26.5%
30 and over	13.6%

E. U.S. and Foreign Birth

U.S. Born	46.3%
Foreign Born	53.7%


F. Places of Birth (among those born outside USA)

North America	2.6%
Caribbean	23.7%
Central & South America	7.8%
Europe	26.4%
Africa	5.0%
Asia	34.4%

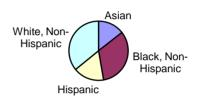
G. Top Five Majors

Liberal Arts	6033
Criminal Justice	1179
Business Administration	1072
Biology	1016
Accounting	568

A. Total Enrollment



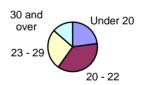
B. Race and Ethnicity



C. Gender



D. Age



E. U.S. and Foreign Birth



KCC Fall 2012 At A Glance

73

H. Number of Native Languages

The trained of trained Early daged	. 0
I. Percent Full-Time Freshmen Receiving Financial Aid (Fall 2004)	79
J. Full- or Part-Time Status	
Attending Full Time	57.3%
Attending Part Time	42.7%
K. Borough of Residence (Including Co	llege Now)
Brooklyn	83.1%
Queens	8.2%
Staten Island	4.1%
Manhattan	2.3%
Bronx	1.5%
Outside NYC	0.9%
L. Educational Goals	Primary
L. Educational Goals	Primary <u>Goal</u>
L. Educational Goals To complete a degree	•
	<u>Goal</u>
To complete a degree	<u>Goal</u> 44%
To complete a degree Transfer to a 4-year college	<u>Goal</u> 44% 36%
To complete a degree Transfer to a 4-year college Obtain or update job skills	Goal 44% 36% 4%
To complete a degree Transfer to a 4-year college Obtain or update job skills Change careers	Goal 44% 36% 4% 6%
To complete a degree Transfer to a 4-year college Obtain or update job skills Change careers Prepare for Grad or Prof school Self-improvement	Goal 44% 36% 4% 6% 5%
To complete a degree Transfer to a 4-year college Obtain or update job skills Change careers Prepare for Grad or Prof school	Goal 44% 36% 4% 6% 5%
To complete a degree Transfer to a 4-year college Obtain or update job skills Change careers Prepare for Grad or Prof school Self-improvement M. New Degree Student Distribution	Goal 44% 36% 4% 6% 5% 6%
To complete a degree Transfer to a 4-year college Obtain or update job skills Change careers Prepare for Grad or Prof school Self-improvement M. New Degree Student Distribution First Time Freshmen	Goal 44% 36% 4% 6% 5% 6%
To complete a degree Transfer to a 4-year college Obtain or update job skills Change careers Prepare for Grad or Prof school Self-improvement M. New Degree Student Distribution First Time Freshmen Advanced Standing Transfer	Goal 44% 36% 4% 6% 5% 6% 2723 1465

January

June

August

Total Degrees Awarded

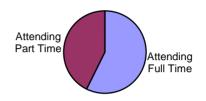
634

1113

602

2349

J. Full- or Part-Time Status



K. Residence



L. Educational Goals

