KCC Fall 2008 At A Glance

A. Total Enrollment

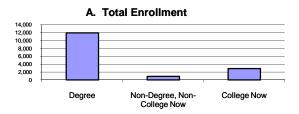
Degree 11,933 Non-Degree, Non-College Now 895 College Now 2914 **Total Credit Enrollment** 15,742 B. Race and Ethnicity Asian 13.1% Black, Non-Hispanic 33.3% Hispanic 14.5% White, Non-Hispanic 38.9% Other 0.1% C. Gender Female 56.7% Male 43.3% D. Age Under 20 25.4% 20 - 22 37.0% 23 - 29 23.2% 30 and over 14.4% E. U.S. and Foreign Birth U.S. Born 48.1% Foreign Born 51.9% F. Places of Birth (among those born outside USA) North America 3.0% Caribbean 23.7% Central & South America 7.6% 28.8% Europe Africa 4.6% 32.3% Asia G. Top Five Majors Liberal Arts 4770 **Business Administration** 1326 Biology 912

Accounting

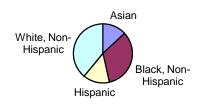
Nursing I (Pre-Clinical)

554

472



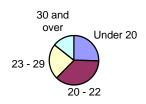
B. Race and Ethnicity



C. Gender



D. Age



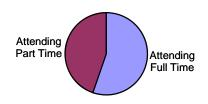
E. U.S. and Foreign Birth



KCC Fall 2008 At A Glance

H. Number of Native Languages	73
I. Percent Full-Time Freshmen Receiving Financial Aid (Fall 2004)	70
J. Full- or Part-Time Status Attending Full Time Attending Part Time	55.3% 44.7%
· ·	
K. Borough of Residence (Including Co	ollege Now)
Brooklyn	82.1%
Staten Island	7.9%
Queens	6.5%
Manhattan	1.6%
Bronx	1.1%
Outside NYC	0.8%
L. Educational Goals	Primary
	<u>Goal</u>
Complete a degree	44%
Prepare for grad. or prof. school	5%
· · · · · · · · · · · · · · · · · · ·	

J. Full- or Part-Time Status



K. Residence



